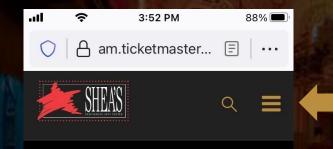
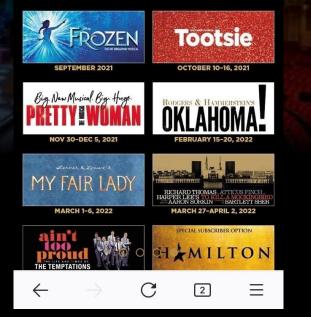
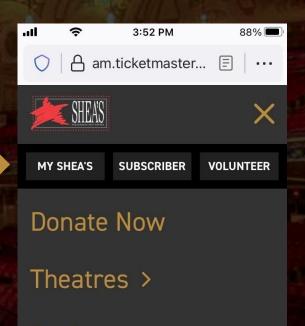
Forgot Password? Reset Your MY SHEA'S Account On Your Mobile (Internet Browser)



The **M&T**Bank Broadway Series



1. Go to our website at **Sheas.org** and click on the **Menu** icon in the upper-right corner.



Performances >

Support Shea's >

Education >

 \leftarrow \rightarrow C 2 \equiv

2. Click on MY SHEA'S from the menu options to open a new tab in your browser.



3. Tap the **Sign In** icon in the upper-right corner of the screen.

4. If you do not remember the password for your MY SHEA'S Account, you can reset your account by clicking Forgot Password.

0	ß	am.ticketmaster	=	•••

3:52 PM

88% 🔳

SHOW

Email Address

9

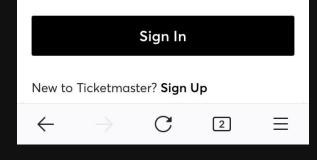
Password

.....

Remember Email

Forgot Password?

By continuing past this page, you agree to the Terms of Use and understand that information will be used as described in both the Ticketmaster Privacy Policy and Shea's Performing Arts Center Privacy Policy.



Forgot Password

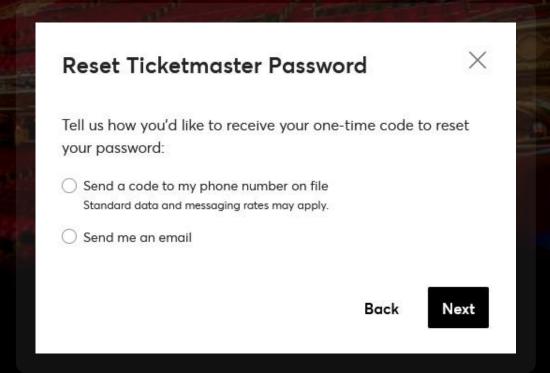
Reset Ticketmaster Password

Need a new password? Let's get you a new one. Enter your email below to continue.

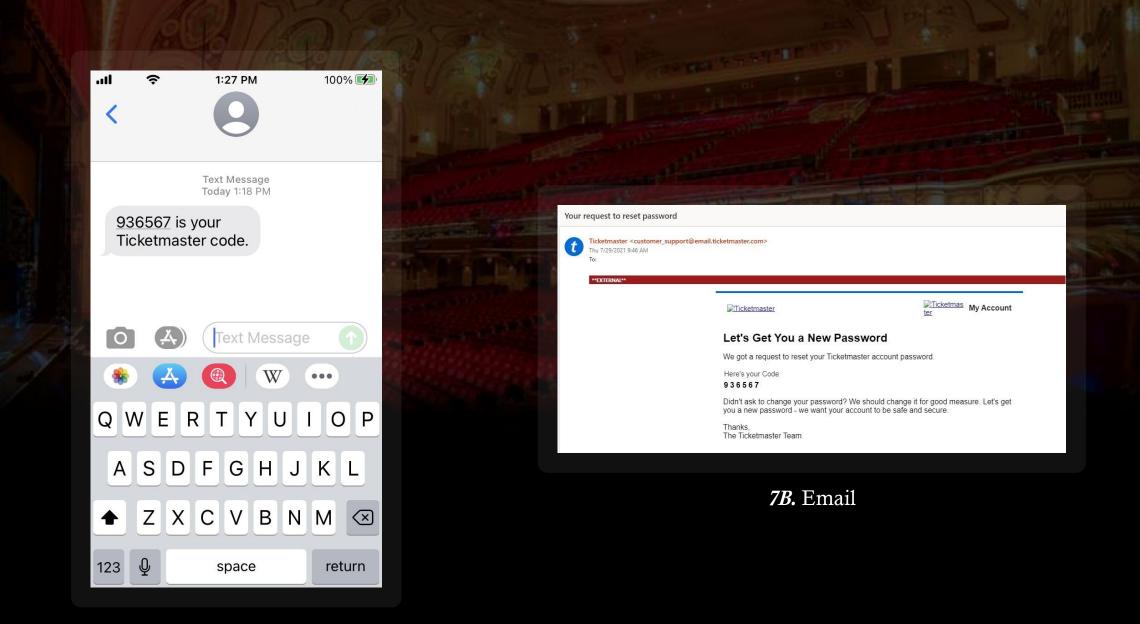
X

Email Address
Back to Sign In
Next


5. Enter your email address and click Next. The system will search for your MY SHEA'S Account information. Contact the Shea's Box Office if you don't know what email is associated with your account, or if you would like to change the email address for your account.



6. For your security, Ticketmaster will send you a one-time code to verify your account. If there is a mobile number associated with your account, you may choose to either receive an email or a text. Select an option, and then click **Next**.



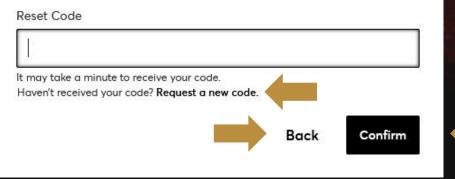
A. Text



8. Type the code in and click **Confirm**.


Reset Ticketmaster Password

A one-time code has been sent to youremailaddress@sheas.org. Enter your code below to continue.




X

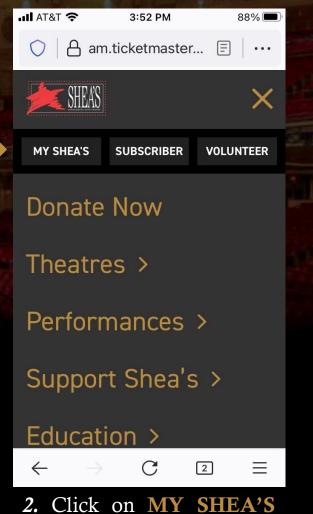
If you haven't received an email/text, you can request a new code by clicking the **Back** button or **Request a new code**. This will deactivate the previous code sent to you, even if it arrives later. If you still don't receive a code, please **contact the Shea's Box Office**. 9. Welcome to your MY SHEA'S Account! Here, you can access and manage all your tickets for the upcoming season at Shea's Performing Arts Center, as easy as clicking the **Menu** icon in the upperleft corner.



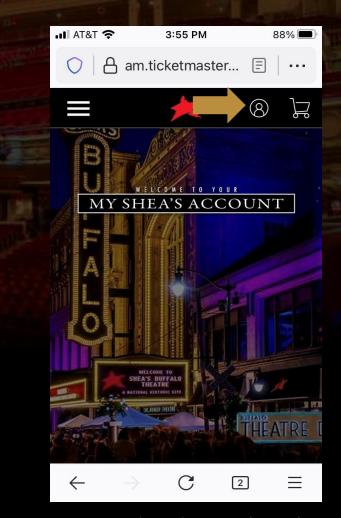
	ŵ	3:52 PM		88% 🗩		
	1		_	88%		
0	am.	ticketmaste	er 🗐	•••		
X		×	S) L		
My	Events				3 CTR	
Invo	oices					
Pure	chase					
Dor	nate					
Hel	o			\checkmark		
Shee	a's Perform	ing Arts Cent	er Privacy	ý		
\leftarrow	\rightarrow	С	2	Ξ		



1. Go to our website at **Sheas.org** and click on the **Menu** icon in the upper-right corner.



2. Click on MY SHEA'S from the menu options to open a new tab in your browser.



3. Tap the **Sign In** icon in the upper-right corner of the screen.

4. If you do not remember the password for your MY SHEA'S Account, you can reset it by clicking **Forgot Password** and following the instructions in our step-bystep guide.

III AT&T 奈	3:52 PM	8	38% 🔳
○ A ar	n.ticketmaster	=	
Email Addres	s		

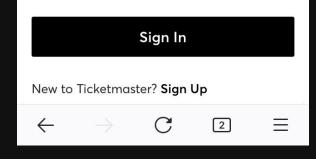
Password

] Remember Email

Forgot Password?

SHOW

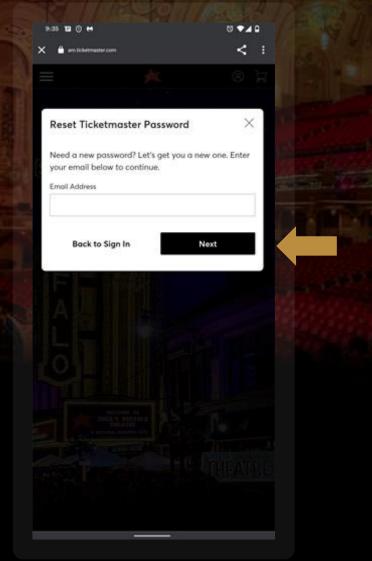
By continuing past this page, you agree to the Terms of Use and understand that information will be used as described in both the Ticketmaster Privacy Policy and Shea's Performing Arts Center Privacy Policy.

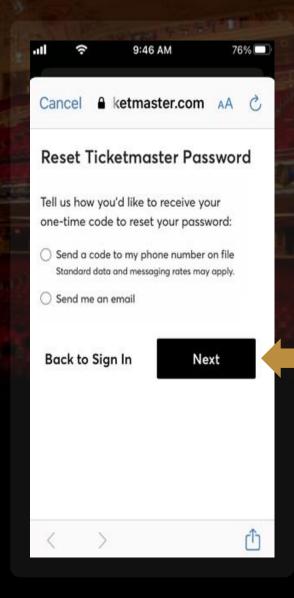


Forgot Password

5. Enter your email address and click Next. The system will search for your MY SHEA'S Account information.

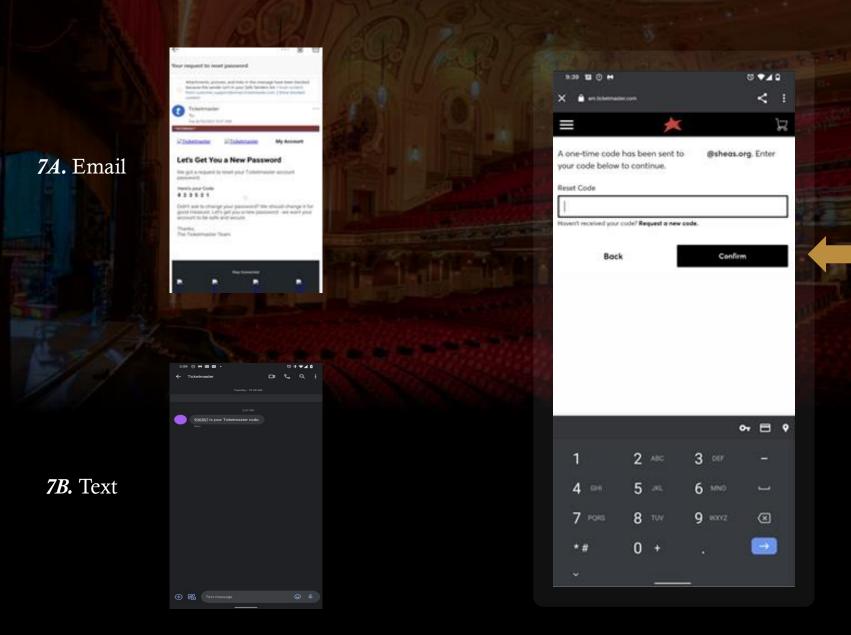
Contact the Shea's Box Office if you don't know what email is associated with your account, or if you would like to change the email address for your account.





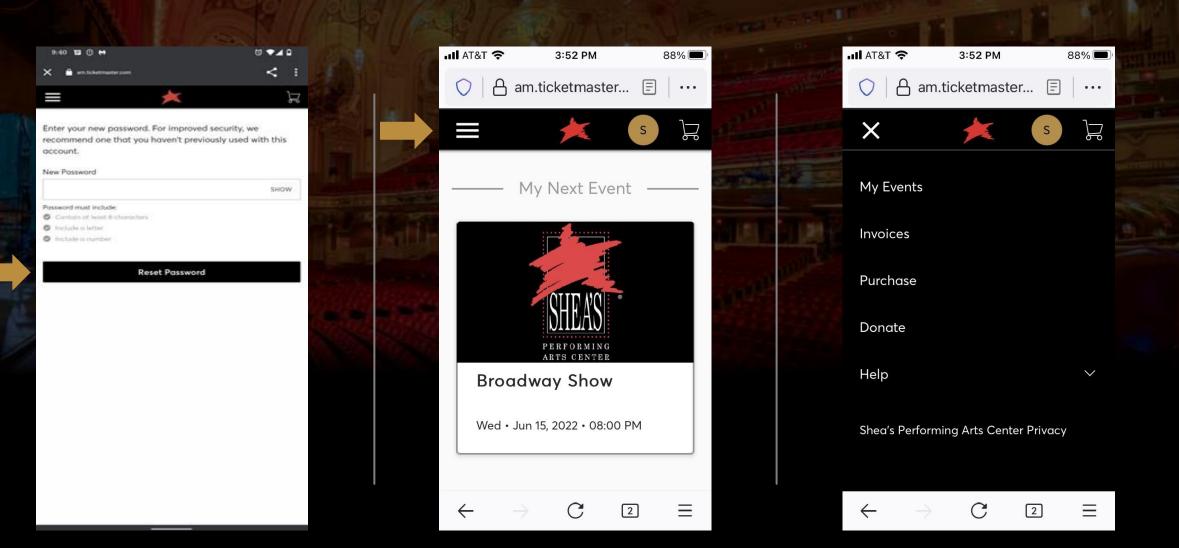
6. For your security, Ticketmaster will send you a one-time code to verify your account.

If there is a mobile number associated with your account, you may choose to either receive an email or a text. Select an option, and then click **Next**.



8. Type the code in and click Confirm.

If you haven't received an email/text, you can request a new code by clicking the **Back** button or **Request a new code**. This will deactivate the previous code sent to you, even if it arrives later. If you still don't receive a code, please **contact the Shea's Box Office**.



9. Choose a new password to **Reset Password** and log into your MY SHEA'S Account! You now will be able to access and manage your tickets all through MY SHEA'S App. Here, you can access and manage all your tickets for the upcoming season at Shea's Performing Arts Center, as easy as clicking the **Menu** icon in the upper-left corner.

HOW TO:











FA

I didn't receive a code. The tickets aren't in my account.

I want to change my email address.

Please contact the Shea's Box Office so that they may assist you in updating your MY SHEA'S Account.

You can request a new code. If you still do not receive it, please contact the Shea's Box Office - they will be able to better assist you.

You may have logged in using an email not associated with your tickets, or that the tickets have not yet been made available in your MY SHEA'S Account. Please contact the Shea's Box Office to confirm your email address and your tickets.

If there is no MY SHEA'S Account with your email, then you may need to **Sign Up** to create a new account.

The MY SHEA'S Account is hosted through Ticketmaster but is managed by Shea's Performing Arts Center to offer our patrons a better ticketing experience. Your MY SHEA'S Account is separate from your Ticketmaster account. However, if you use the same email address for both, you may see any Ticketmaster-purchased tickets for upcoming events at Shea's, even if you can't manage them through MY SHEA'S Account.

It says there is no account found.

Why does it say Ticketmaster? Should I log in with a Ticketmaster account?